

# Chicago Flu Update

HEALTHY CHICAGO CHICAGO DEPARTMENT OF PUBLIC HEALTH

City of Chicago Rahm Emanuel, Mayor

March 28, 2014

Chicago Department of Public Health Bechara Choucair, MD, Commissioner

#### What is the risk?

Influenza activity remains low throughout Chicago. Nonetheless, influenza viruses are still circulating and causing disease. CDC and CDPH recommend vaccination as long as influenza viruses are circulating. Vaccination is the best way to prevent influenza infections. All unvaccinated Chicagoans aged six months and older are encouraged to get vaccinated. Chicagoans should ask their healthcare provider or pharmacist about vaccine availability. For those without a healthcare provider or whose healthcare providers do not have the influenza vaccine, call 311 or go to <a href="https://www.chicagoflushots.org">www.chicagoflushots.org</a> to locate the closest City of Chicago clinic or retail pharmacy. <a href="https://www.chicagoflushots.org">CDC recommends</a> antiviral treatment as early as possible for any patient with confirmed or suspected influenza who is hospitalized, has severe illness or is at higher risk for serious complications.

### Are severe cases of influenza occurring?

The Illinois Department of Public Health (IDPH) has issued <u>influenza testing and reporting guidance</u><sup>2</sup>. Suspected novel and variant influenza, pediatric influenza-associated deaths, influenza-associated ICU hospitalizations and outbreaks of influenza-like illness in a congregate setting should all be reported to CDPH via <u>I-NEDSS</u><sup>3</sup>. For the week of March 16-22, 2014 (week 12), five influenza-associated ICU hospitalizations were reported; 3 were positive for influenza A (1 [H1N1]pdm09 and 2 unknown subtype [subtyping not attempted or not all subtypes tested]) and 2 were positive for influenza B. By this time last season 96% of all ICU hospitalizations were reported.

Since September 29, 2013, 173 influenza-associated ICU hospitalizations have been reported (**Figure 1**). Among the total ICU hospitalizations reported 163 were positive for influenza A (80 [H1N1]pdm09, 1 H3N2, and 82 unknown subtype) and 10 were positive for influenza B. Eighty-six (50%) were female, 100 (57%) were 50 years of age or older, and 16 (9%) were 4 years of age or younger (median age of 55 years with a range of 2 months-86 years). Eighty-one (47%) were NH-Black, 62 (36%) had lung disease (including asthma) and 61 (35%) required ventilator support. Fifteen deaths have been reported among the total ICU hospitalizations including one pediatric death.

#### How much influenza-like illness is occurring?

CDPH receives data from over 50 surveillance sites across Chicago, which report the total number of patient visits seen weekly, and of those visits, the number with influenza-like illness (ILI) (i.e., fever of 100°F or greater, with cough or sore throat). All hospitals in Chicago that provide emergent care are required to report on a weekly basis the total number of emergency department visits, and of those visits, the number with ILI. For the week of March 16-22, 2014, with 14 hospitals reporting,

Figure 1. Number of influenza-associated intensive care unit hospitalizations reported for Chicago residents, for current season (2013-2014) and previous season (2012-2013), October-May.

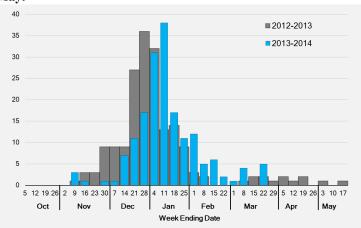
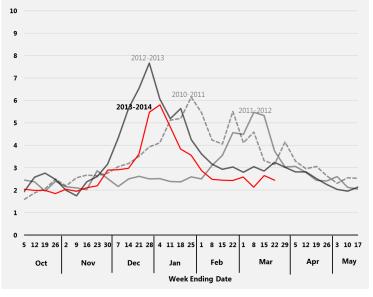


Figure 2. Percent of <u>emergency department</u> visits attributed to influenza-like illness based on manual reporting as determined by individual hospitals, Chicago, by week, for current season (2013-2014) and previous three seasons, October-May.



2.5% of emergency department visits were due to ILI. (Figure 2).

**ESSENCE** is an electronic syndromic surveillance system that utilizes emergency department chief complaint data submitted daily by participating Chicago hospitals. ILI activity is determined solely based on the patient's chief complaint and does not take into account the entire medical record, as the ILI activity reported in Figure 2 does.

Currently, 10 Chicago hospitals submit data to ES-SENCE. Figure 3 shows the percent of the total emergency department visits due to ILI for pediatric patients (2.8%) and adult patients (1.3%) for the week of March 16-22, 2014 plus the ILI activity by age group for the previous season.

Several outpatient clinics and hospital emergency departments throughout Chicago participate in CDC's Influenza-like Illness Surveillance Network (ILINet) by reporting on the number of patients with ILI seen weekly. From March 16-22, 2014, with 53 facilities reporting, 3.0% of outpatient visits were due to influenza-like illness. This is lower than levels seen during the same week Figure 4. Percent of medically attended visits attributed to for the past three influenza seasons (Figure 4).

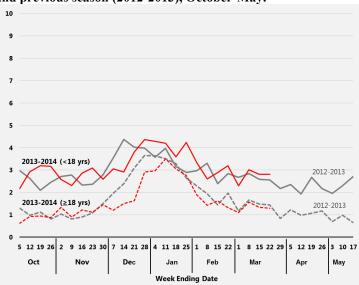
## Which influenza strains are circulating?

Data on influenza virus test results are reported by Chicago laboratories performing influenza subtyping. For the week of March 16-22, 2014, with 5 laboratories reporting, 11 of the 340 (3.2%) specimens tested for influenza were positive. This week last season, 7.9% of specimens tested were positive for influenza. Among this week's positive specimens, 4 were typed as influenza A (4 [H1N1]pdm09) and 7 were typed as influenza B (Figure 5). Since September 29, 2013, 957 of 11,549 (8.3%) specimens tested for influenza have been positive; 920 typed as influenza A (662 [H1N1]pdm09, 20 H3N2, and 239 unknown subtype) and 37 typed as influenza B.

## Where can I get more information?

The Centers for Disease Control and Prevention's FluView<sup>4</sup> report provides national updates and trends related to the intensity of influenza activity across the United States, as well as detailed information on antiviral resistance, severity of illness, and other topics. Updates specific to Illinois<sup>5</sup> and Suburban Cook County<sup>6</sup> are also available online. Current and archived issues of the Chicago Flu Update can be found on the CDPH website section <u>Current Flu Situation in Chicago</u><sup>7</sup>. In January, IDPH released a memo<sup>8</sup> recommending that during periods of widespread influenza activity hospitals should implement all of the comprehensive influenza prevention and control recommendations from the CDC.

Figure 3. Percent of emergency department visits attributed to influenza-like illness based on chief complaint data submitted to ESSENCE, Chicago, by week, for current season (2013-2014) and previous season (2012-2013), October-May.



influenza-like illness as reported by ILINet facilities, Chicago, by week, for current season (2013-2014) and previous three influenza seasons, October-May.

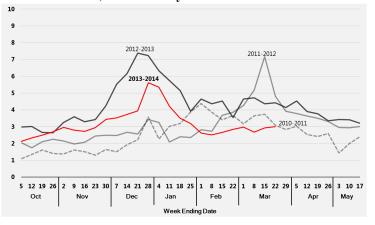


Figure 5. Percent of specimens testing positive (by RT-PCR) for influenza by subtype as reported by local laboratories serving Chicago hospitals, for the current season (2013-2014) October-May.

